P2SC-ROB-WR-676 - 20230306	P2SC Weekly report	**** ****
Period covered: Date:	′	Royal Observatory of Belgium
Written by: Approved by:		PROBA2 Science Center
То:	LYRA PI, marie.dominique@sidc.be SWAP PI, elke.dhuys@sidc.be	https://proba2.sidc.be ++ 32 (0) 2 3730559
CC:	ROB DIR, ronald@oma.be ESA Redu, Rene.Wittmann@esa.int and Marcus.De.Deus.Silva@esa.int ESA D/SRE, Joe.Zender@esa.int ESA D/TEC, Juha-Pekka.Luntama@esa.int and Melanie.Heil@esa.int	

# 1. Science

## Solar & Space weather events

The level of solar activity<sup>1</sup> fluctuated between **low and moderate** this week.

Only M- and X-flares are mentioned, the most energetic one(s) per day are presented in **bold**:

	Monday 06 Mar	Tuesday 07 Mar	Wednesday 08 Mar	Thursday 09 Mar	Friday 10 Mar	Saturday 11 Mar	Sunday 12 Mar
Activity	moderate	low	moderate	low	low	low	low
Flares	M1.0 M1.3 M5.8	-	M1.3 M1.1	-	-	-	-

<sup>&</sup>lt;sup>1</sup> See appendix. All timings are given in UT.

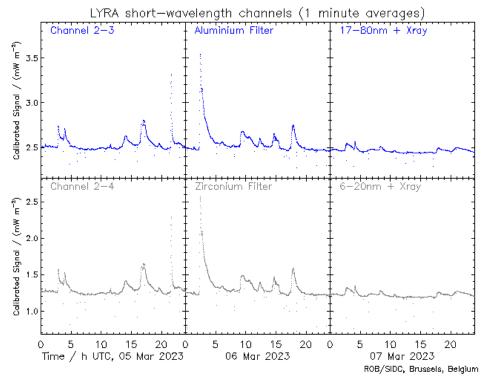
### **Solar Activity**


Solar flare activity fluctuated from low to moderate during the week. In order to view the activity of this week in more detail, we suggest to go to the following website from which all the daily (normal and difference) movies can be accessed: <a href="https://proba2.oma.be/ssa">https://proba2.oma.be/ssa</a>
This page also lists the recorded flaring events.

A weekly overview movie can be found here (SWAP week 676).

Details about some of this week's events can be found further below.

If any of the linked movies are unavailable they can be found in the P2SC movie repository <a href="here">here</a>





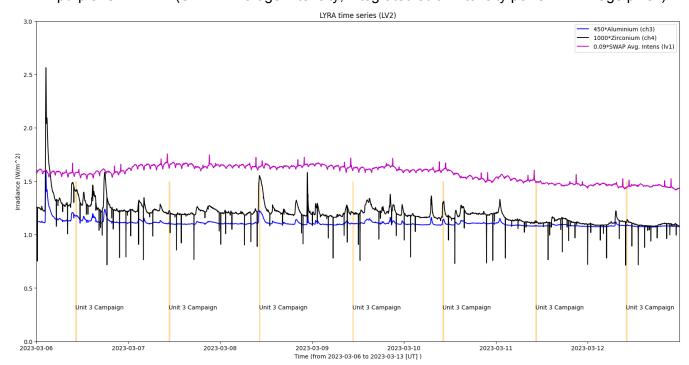
The largest flare of the week, an M5.8 flare, was observed by LYRA (top panel) and SWAP (bottom panel). The flare occurred on 2023-Mar-06 (peak at 02:28 UT) on the north-western hemisphere close to the limb, and it was associated with NOAA AR3243.

Find a SWAP movie of the event here.

An overview of the weekly LYRA & SWAP data is provided below:

The following curves are visible:

- black: Zirconium Channel LYRA Unit 2
- blue: Aluminium Channel of LYRA Unit 2
- purple: SWAVINT (SWAP Average Intensity; integrated solar intensity per SWAP image pixel)



#### **Operations and Calibrations:**

The blue shaded periods related to SWAP, correspond to, from left to right:

None

The orange shaded periods related to LYRA correspond to, from left to right:

- Daily Unit 3 campaign, 2023-Mar-06
- Daily Unit 3 campaign, 2023-Mar-07
- Daily Unit 3 campaign, 2023-Mar-08
- Daily Unit 3 campaign, 2023-Mar-09
- Daily Unit 3 campaign, 2023-Mar-10
- Daily Unit 3 campaign, 2023-Mar-11
- Daily Unit 3 campaign, 2023-Mar-12

The red shaded periods related to other issues corresponds to:

None

## 2. LYRA instrument status

### IOS

Start IOS	Mon Mar 06 2023	LYIOS00995
End IOS	Sun Mar 12 2023	LYIOS00996

## LYRA detector temperature

LYRA detector 2 temperature globally varied between 52.33 and 53.26  $^{\circ}\text{C}.$ 

## 3. SWAP instrument status

### MCPM errors

The number of MCPM recoverable errors increased from 38871 to 39241.

The number of MCPM unrecoverable errors remained at 3135.

### IOS

Start IOS	Mon Mar 06 2023	IOS001110
End IOS	Sun Mar 12 2023	IOS001111

### **SWAP** detector temperature

The SWAP Cold Finger Temperature globally varied between 1.19 and 2.39 °C.

# 4. PROBA2 Science Center Status

The following changes were made to the P2SC:

• None.

### 5. Data reception & discussions with MOC

#### **Passes**

The delivery of the passes for this week (passes 43435 to 43498) was nominal, except for:

- 43436:
- all data files have been received for pass 43496, but they were re-extracted since the first extraction was incomplete.

#### Data coverage HK

All HK data files (LYRA\_AD) have been received, except:

None.

#### **Data coverage SWAP**

All SWAP Science data files (BINSWAP) have been received, except:

None.

Total number of images between 2023 Mar 06 00:00 UT and 2023 Mar 13 00:00 UT: 4504

Highest cadence in this period: 110 seconds Average cadence in this period: 134.28 seconds Number of image gaps larger than 300 seconds: 168

Largest data gap: 11.00 minutes

#### Data coverage LYRA

All LYRA Science data files (BINLYRA) have been received, except:

• BINLYRA for pass 43436 not received due to low signal during the download of the LYRA store, but the data has been re-dumped during pass 43440 (no data gap).

#### Other events

Multiple minor depointings occurred between 2023-Mar-06 and 2023-Mar-13 due to an
inconsistent Star Tracker relative attitude matrix, which resulted in data value drops (see weekly
overview). This problem was resolved on 2023-Mar-13 (next weekly reporting period) with an
ASC reset (08:49 UT) and update of the matrix.

### 6. APPENDIX: Frequently used acronyms

ADPMS Advanced Data and Power Management System

AOCS Attitude and Orbit Control System

APS Active Pixel image Sensor

ASIC Application Specific Integrated Circuit

BBE Base Band Equipment
CME Coronal Mass Ejection

COGEX Cool Gas Generator Experiment

CRC Cyclic Redundancy Check
DAC Data Acquisition Controller
DBR Deployment, backup & recovery
DDA Decommutated data archive
ESP Experimental Solar Panel

FITS Flexible Image Transport System

FOV Field Of View FPA Focal Plane Assembly

FPGA Field Programmable Gate Arrays

GPS Global Positioning System

HK Housekeeping

IOS Instrument Operations Sheet

LED Light Emitting Diode
LYRA LYman alpha RAdiometer

LYTMR LYRA Telemetry Reformatter (software module of P2SC)
LYEDG LYRA Engineering Data Generator (software module of P2SC)

MCPM Mass Memory, Compression and Packetisation Module

MOC Mission Operation Center NDR Non Destructive Readout

OBSW On board Software
PI Principal Investigator
P2SC PROBA2 Science Center
ROB Royal Observatory of Belgium

SAA South Atlantic Anomaly
SEU Single Event Upset

SoFAST | Solar Feature Automated Search Tool

SWAP Sun Watcher using APS detector and image Processing

SWAVINT | SWAP AVerage INTensity

SWBSDG | SWAP Base Science Data Generator

SWEDG SWAP Engineering Data Generator (software module of P2SC)
SWTMR SWAP Telemetry Reformatter (software module of P2SC)

TBC To Be Confirmed

TBD To Be Defined TC Telecommand

UTC Coordinated Universal Time

UV Ultraviolet

VFC Voltage to Frequency Converter

## 7. APPENDIX Solar Activity Definitions

In the science section we use the following solar activity standards.

The standard scale for solar activity is:

- very low (almost no flares, only B)
- low (a few C flares)
- moderate (many C flares and at least an M flare)
- high (several M flares and an X flare)
- very high (continuous background of C flares, numerous M flares, more than one X flare)